65 Martin Place GPO Box 3947 Sydney NSW 2001 AFXC-Secretariat@rba.gov.au +612 9551 8420

SEMI-ANNUAL REPORT ON FOREIGN EXCHANGE TURNOVER

October 2005

The Semi-Annual Report on Foreign Exchange Turnover compiles data from around 40 financial institutions that are active in the Australian foreign exchange market and is drawn from the Reserve Bank of Australia's monthly turnover survey. The results for October 2005 are presented in the summary tables and charts below.

The main findings of the report are:

- Average daily turnover in traditional foreign exchange instruments (spot, outright forwards and foreign exchange swaps) in the Australian market was US\$114.3 billion in October 2005. This was an increase of 6 per cent from April 2005, and an increase of 16 per cent over the year.
- Average daily turnover in OTC options in the Australian market was US\$2.1 billion in October 2005. This was a decline of 15 per cent from April 2005, and a decline of 21 per cent over the year.
- Total average daily turnover in all foreign exchange instruments in the Australian market was US\$116.4 billion in October 2005. This was an increase of 5 per cent from April 2005, and an increase of 15 per cent over the year.

Tables 1 to 4 report summaries of foreign exchange turnover in the Australian market by instrument, counterparty and currency for October 2005, with some comparisons to April 2005. Table 5 provides the full set of data for October 2005.

For the purposes of this report, turnover is defined as the gross value of all new deals entered into during the month (regardless of whether or not settlement was made during the period) and is reported in terms of the nominal or notional amount of the contracts. Figures reflect all deals struck in Australia, irrespective of where deals are booked (i.e. data are collected on a sales desk basis). As such, survey results are comparable to the Bank for International Settlements (BIS) Triennial survey. All amounts in this report are converted to US dollars using the average AUD/USD exchange rate for the month in which data are collected.

Monthly data for selected series can be accessed at: http://www.rba.gov.au/statistics/tables/index.html#exchange_rates

Similar semi-annual foreign exchange turnover surveys are conducted for a number of foreign exchange markets. The results of these surveys can be found at:

Canada http://www.cfec.ca/fx volume.html

Singapore http://www.sfemc.org/

UK http://www.bankofengland.co.uk/markets/forex/fxjsc/index.htm

US http://www.newyorkfed.org/fxc

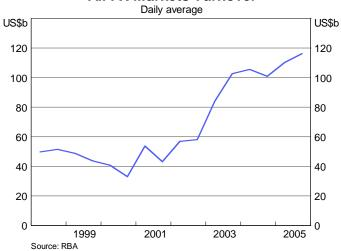
For queries regarding the RBA foreign exchange turnover survey, please contact:

The Senior Analyst Market Analysis International Department Reserve Bank of Australia

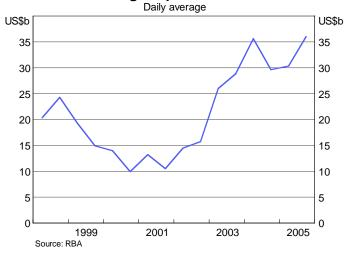
E-mail: turnoversurvey@rba.gov.au

Phone: +61 2 9551 8460

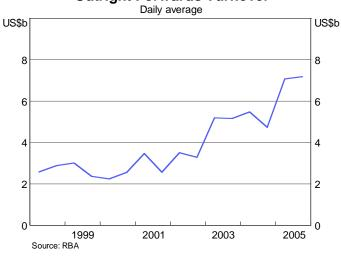
Graph 1 All FX Markets Turnover



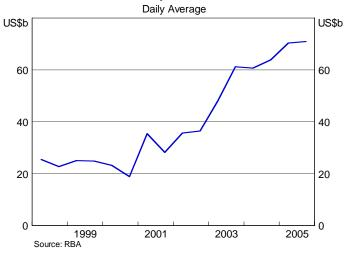
Graph 2 Outright Spot Turnover



Graph 3 Outright Forwards Turnover



Graph 4 FX Swaps Turnover



Graph 5 OTC Options Turnover

